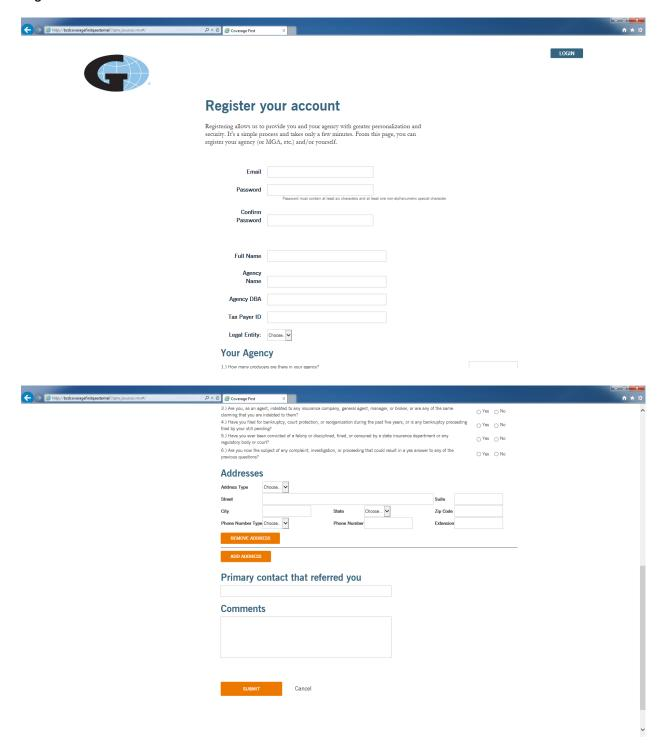
Gallagher Co-Broker Registration Guide

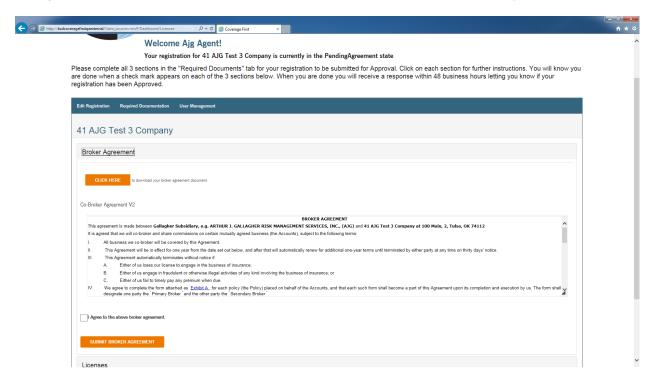
www.ajg.com/agentreg

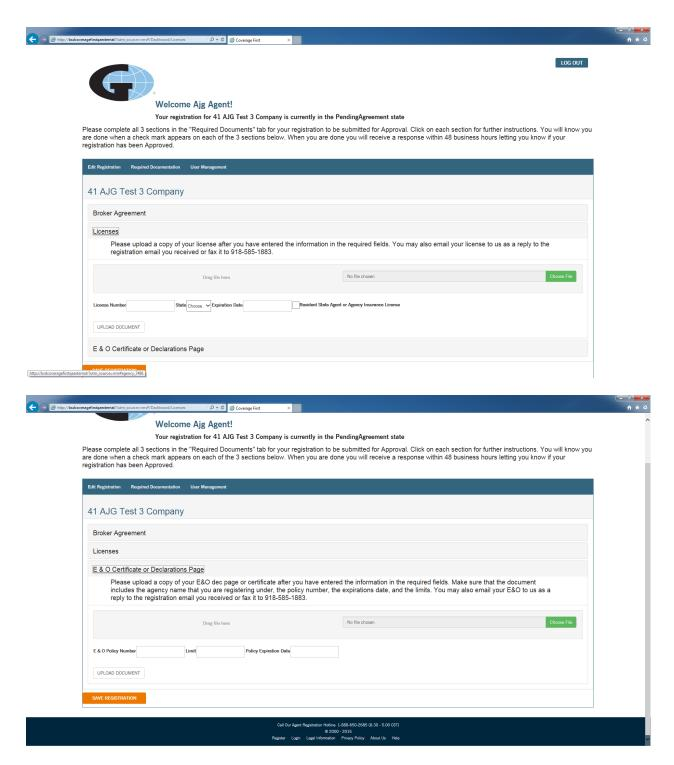
Click Register Now

Step1: Complete the initial registration form (screen shot example below) and click Submit. You will receive an email within 48 business hours asking you to log in and complete the registration.



Step 2: Once you receive the confirmation e-mail you can login to complete the registration process. Once logged-in click on the <u>Required Documentation</u> tab. You will need to complete 3 sections information, Accept the <u>Broker Agreement</u>, Provide Resident <u>License(s)</u> information, and lastly provide current <u>E&O</u> information. Be sure and download the Exhibit A from the Broker Agreement section. This document will need to be completed and sent to the Gallagher office you are conducting business with. You have the option to upload your Resident Insurance License and E&O dec page or certificate directly to the site instead of emailing or faxing it to us. **Important Once all 3 sections are complete click Save Registration**.





Step 3: After your registration is saved it will be reviewed and you will receive an email confirmation either asking for more information or letting you know your registration has been Approved.

Please email cfinfo@coveragefirst.com or call 1-888-650-2685 with any questions.